AnytimeAnywhereAnyplace



CONTROL YOUR SPA

In Your Backyard • In Your House • In Your Office • Any Wi-Fi Hotspot • Any 3G/4G Data Network





TABLE OF CONTENTS

1. Introduction	. 3
2. Package Contents	. 4
3. Other Reference Materials You Might Need	. 4
4. What You Need	. 5
5. Install the bwa™ Wi-Fi Module	. 6
6. Install the bwa™ App	. 7

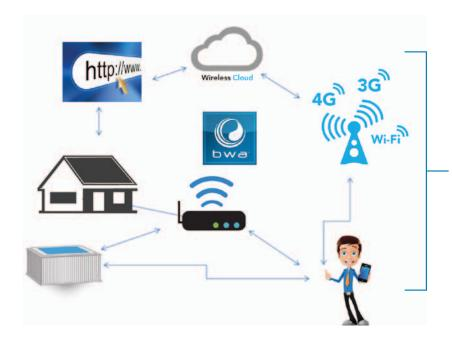




Congratulations on your purchase of Balboa's Worldwide App (bwa™) kit. With this kit, you can escape from your daily disruptions and set your tub just like the way you like it for that relaxing moment when you arrive home.

The Balboa Worldwide App (bwa[™]), is an app for your smart device (Android[™] or iPhone[®]) that allows you to access your hot tub via a direct connection anywhere in the local proximity of your tub, anywhere in your house that you can connect to your local Wi-Fi network, or anywhere in the World you have an Internet connection to your smart device via 3G, 4G, or Wi-Fi hot spots*.

The app provides full interface control so you can set the temperature, turn pumps on and off and even set filtration cycles.



You can access your tub from the comfort of inside your home, your office before you leave work, or on your way back from your get-a-way holiday.

You can set your own mood and personal settings, so your tub is set to how you like when you arrive.





^{*} Check with your carrier for Internet charges as the bwa app transmits data to & from a server and depending on your data plan, you may experience additional monthly data charges.

Package Contents







1-2-3 Easy Installation Guide

bwa™ - Welcome Kit

bwa™ Wi-Fi Module (50350)







1 Year of Cloud Remote Access*

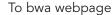
Other Reference Materials You Might Need

Visit www.balboawater.com/bwa for:

- 1. App User Guide: http://bit.ly/110ay5Q
- 2. Wi-Fi Setup Guide: http://bit.ly/1ajBK2B
- 3. Wi-Fi Install Tips: http://bit.ly/15KOyld

YouTube Videos: http://bit.ly/14dlsTQ







To bwa YouTube videos







^{*} You will receive a notification approximately 45 days prior to the end of the expiration of your Cloud access with instructions on how to renew.

What You Need





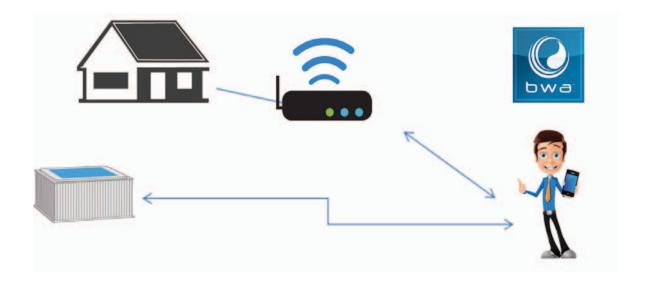


An Android[™] level 2.3 or later, or iPhone[®] iOS[®] 5 or later

A Hot Tub Equipped with a Balboa BP System (check with your dealer)

And a local home Wi-Fi network with Internet access

The smart device should have Wi-Fi access and optional access to a cellular 3G or 4G data network. Your tub should be installed in an area that you have local Wi-Fi network coverage and can connect to it.







Install the bwa™ Wi-Fi Module

Power off the tub. The tub must be powered off for the Wi-Fi module to initialize properly.

If your tub has been pre-installed with a Wi-Fi connection cable, open the equipment compartment and plug the bwa module into it.

If it has not, you should contact your dealer or a professional spa technician to open the control pack and to plug the bwa module into the appropriate connector. There is High Voltage in the pack and the possibility of electrocution.

Once connected, power the tub back on.

1-2-3 EASY INSTALLATION GUIDE









Install the bwa™ App

Scan one of the QR codes below with your smart device to go directly to the Google® Play or iTunes® app store and install the app to your device.









Or search the store for Balboa Water Group.

Once the app is installed, follow the instructions in the Wi-Fi Setup Guide http://bit.ly/1ajBK2B, watch the installation videos on YouTube, or go to www.balboawater.com/bwa to access the Setup Guide online.

You are now ready to control your spa anytime, anywhere, anyplace... **Enjoy your tub!**

iPhone, iPad and iTunes are registered trademarks of Apple Inc. Android is a trademark of Google Inc.





Balboa Water Group World-Wide

BALBOA WATER GROUP www.balboawater.com

Corporate Office, Tustin, California Electronic Manufacturing 1382 Bell Avenue Tustin, California 92780 P 714.384.0384 F 714.384.0385

Valencia, California
Whirlpool Spa and Bath Manufacturing
28545 Livingston Avenue
Valencia, California 91355
P 714.384.0384
F 714.384.0385

Varde, Denmark
European Sales Division
Roustvej 50
DK-6800 Varde, Denmark
P +45.75.22.46.88
F +45.75.22.52.45

Melbourne, Australia
Australian Sales Division
P 1.800 137 879
F 1.800 0703 233

